

## MONTHLY MEMBERSHIP PROGRESS REPORT

## District 105NE

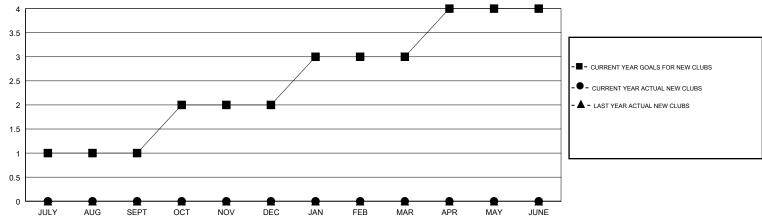
Results as of: 06/30/2018


**GMT CA** 




Clubs				Members			
RESULTS FOR 2017-2018				RESULTS FOR 2017-2018			
QUARTER	NEW CLUB GOAL	NEW CLUBS	DROPPED CLUBS	QUARTER	MEMBER GROWTH NET GOAL	MEMBER GROWTH ACTUAL	DROPPED MEMBERS ACTUAL (including transfers)
JULY/AUG/SEPT	1	0	1	JULY/AUG/SEPT	30	15	10
OCT/NOV/DEC	1	0	0	OCT/NOV/DEC	30	8	16
JAN/FEB/MAR	1	0	1	JAN/FEB/MAR	30	27	15
APR/MAY/JUNE	1	0	0	APR/MAY/JUNE	30	23	31







DEC



	JULY	AUG	SEPT	OCT	NOV	
DROPF	PED CLUI	BS: 2				:
DROPI	PED MEM	IBERS				
DECEAS	SED			,	9	Γ,
CLUB C	ANCELLEI	)		(	0	<u> </u>
OTHER				6	3	
TOTAL		·		7.	2	

25 CLUBS OF 36 ADDED 1 OR MORE	GENDER DISTRIBUTION		
NEW MEMBERS	MALE	491	
	FEMALE	141	
	Women Percentaç	ge Fiscal Year G	

MAR

APR

MAY

JUNE

CLICK HERE FOR CUMULATIVE
MEMBERSHIP DATA

JAN

FEB

Women Percentage Fiscal Year Goal: 25%

TOTAL FAMILY UNIT MEMBERS 0

FAMILY MEMBERS PAYING HALF 0

DUES

491 (77.69%) 141 (22.31%)

120 100 80

60

40

20 0 -20 -40